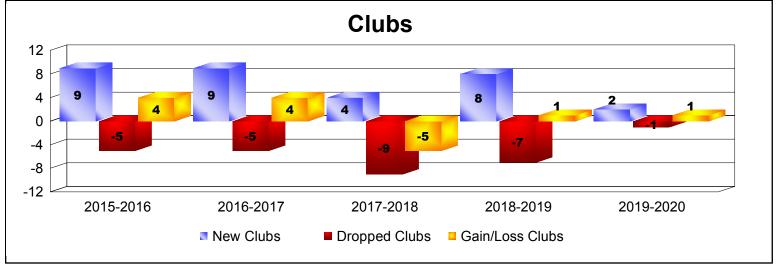
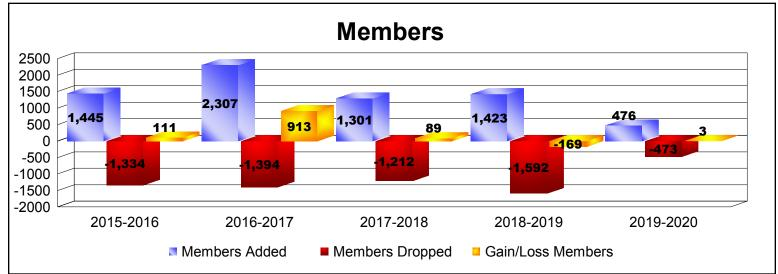
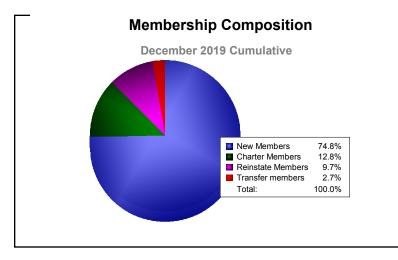
District 354 D

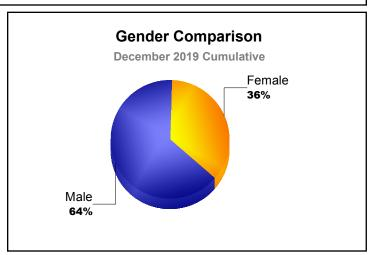
As of December 2019 Cumulative

Year	New Clubs	Dropped Clubs	Gain/ Loss Clubs	New Members	Charter Members	Reinstate Members	Transfer Members	Total Member Added	Total Members Dropped	Gain/ Loss Members
2015-2016	9	-5	4	1019	340	54	32	1445	-1334	111
2016-2017	9	-5	4	1886	350	48	23	2307	-1394	913
2017-2018	4	-9	-5	1102	112	69	18	1301	-1212	89
2018-2019	8	-7	1	1040	306	60	17	1423	-1592	-169
2019-2020	2	-1	1	356	61	46	13	476	-473	3
Average	6	-5	1	1081	234	55	21	1390	-1201	189









MBR0065 Page 1 of 1 1/6/2020 4:33:32AM